



3,300+ SQ FT OF INLINE SPACE



FLOOR PLANS



ADDRESS

1728 First Avenue (Inline Unit)

LOCATION

Between E 89th Street and 90th Street

GROUND FLOOR

3,355 SF

CEILING HEIGHT

10 FT

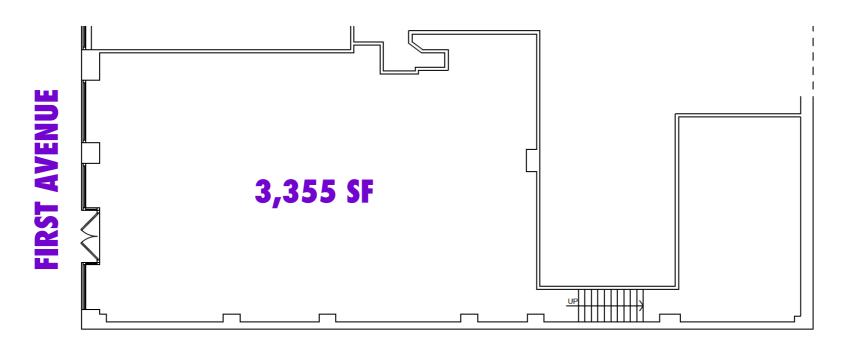
FRONTAGE

31 FT on First Avenue

POSSESSION

Arranged

GROUND FLOOR



Not to scale. All dimensions and conditions are approximate and for information only.





SMALL-FORMAT CORNER RETAIL SPACE

BRANDON SINGER brandon@retailbymona.com 516 808 6794

MICHAEL CODY michael@retailbymona.com 513 374 8630 SUZANNE BERNSTOCK Suzanne@retailbymona.com 610 903 2207



FLOOR PLANS



ADDRESS

1732 First Avenue (Corner Unit)

LOCATION

Corner of First Avenue and E 90th Street

GROUND FLOOR

900 SF

CEILING HEIGHT

10 FT

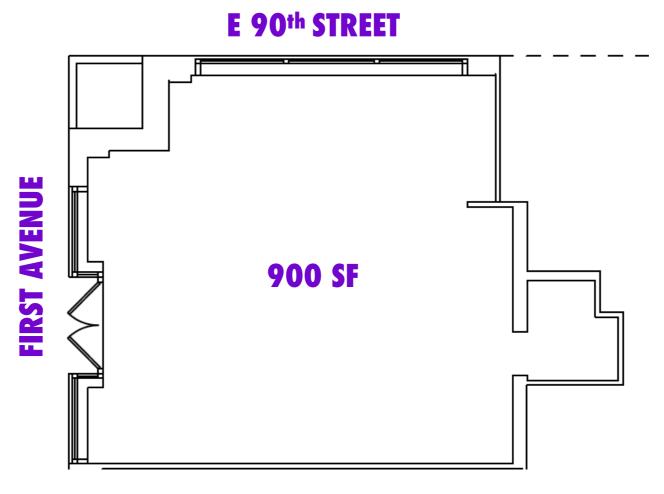
FRONTAGE

19 FT on First Avenue
19 FT on East 90th Street

POSSESSION

Arranged

GROUND FLOOR



Not to scale. All dimensions and conditions are approximate and for information only.



1728-1732 FIRST AVENUE

HIGHLIGHTS

Located at the base of a 24-story condominium building.

Excellent opportunity for neighborhood-focused retail tenants.


1732 First Avenue is currently The UPS Store.

1728 First Avenue is currently Bloom Spa.

Both spaces are adjacent to Starbucks.

Please note that spaces cannot be combined.

Open to most logical uses.









MAP

NEARBY PUBLIC TRANSIT

N Q & R Subways

SELECT NEARBY TENANTS

Starbucks

H&R Block

C-Town

Club Pilates

Park East Kosher

Mellow Yellow Coffee

Nathan's Famous

Stella & Fly

Eastside Cellars

Pio Pio

Sherwin Williams Paints

Prime Gourmet Market

